2018-2022



PORT PERFORMANCE






PASSENGER TRAFFIC 2022 - 59,192,976












3 CONTAINER THROUGHPUT (in TEUs) 2022 - 7,904,421.75





5 RORO TRAFFIC 2022 - 10,051,925



VISIT US AT: https://www.ppa.com.ph/

CARGO THROUGHPUT (in MT)

Manila/ Northern Luzon

Northern Mindanao

Visayas

Southern Luzon

Southern Mindanao



99,429,585

46,874,443

44,922,932

39,593,185

28,315,347



SHIP CALLS

Visayas

Southern Luzon

Southern Mindanao

Northern Mindanao

Manila/ Northern Luzon

4,132,482

3,133,744

1,586,548

1,197,899

Visayas

Southern Luzon

Northern Mindanao

Southern Mindanao

Manila/Northern Luzon

CONTAINER THROUGHPUT (in TEUs)

5,466,978.75

Manila/Northern Luzon

1,117,219.25 Southern Mindanao

Visayas

Southern Luzon

Northern Mindanao

429,611.25

490,925.00

399,687.50



15,813,117

8,662,319

7,174,674

489,586

PASSENGER TRAFFIC

Visayas

Southern Luzon

Northern Mindanao

Southern Mindanao

Manila/Northern Luzon

VISIT US AT: https://www.ppa.com.ph/

TOP 5 PORT MANAGEMENT OFFICES

2022

476,156 SHIPCALLS



259,135,491 CARGO THROUGHPUT(in MT)



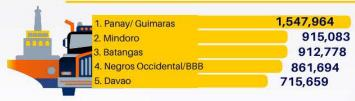
59,192,976 PASSENGER TRAFFIC



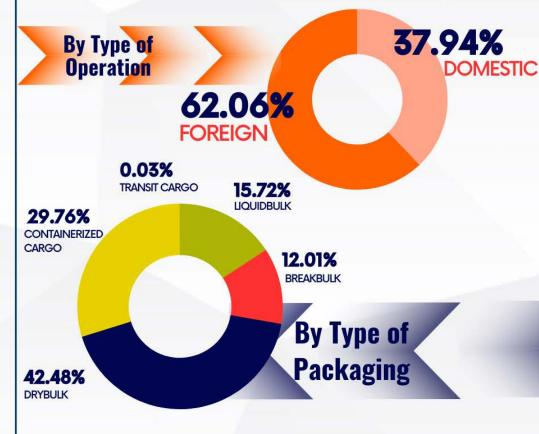
7,904,422 CONTAINER THROUGHPUT (in TEUs)



10,051,925 RORO TRAFFIC



Cargo Throughput (in Metric Tons)



EXPORT 62,996,066 mt **24.31%**

IMPORT 97,816,939 mt

37.75%

2022

PORT STATISTICS

Top 10 Commodities

DOMESTIC

- 01 Other General Cargo
- 02 Refine Petroleum
- 03 Mineral Fuels
- 04 Cement
- 05 Sand

IMPORT

EXPORT

- 01 Other General Cargo
- Mineral Fuels
- 03 Refine Petroleum
- 04 Crude Petroleum
- 05 Cement
- 06 Other Crude Minerlas
- 07 Iron and Steel
- 08 Wheat
- 09 Soybean Meal Feeds
- 10 Rice

- 06 Limestone
- (17) Rock, Stone, Gravel
- 08 Crude Petroleum
- 09 Other Crude Minerals
- 10 Other Fuel and by-products

Metalliferous Ores

- Mineral Fuels
- 03 Other General cargo
- Other Crude Minerals
- 05 Native Banana
- (Coconut Oil
- 07 Native Pineapple
- **108** Limestone
- 09 Sand
- Sulfuric Acid

Ro-Ro Traffic

No. of Vehicles Carried by Ro-Ro vessels

TYPE 1

1,364,342 **Inbound** 1,366,059 Outbound



2,730,401

motorcycle • tricyle • scooter

TYPE 2



1,792,610 **Inbound** 1,806,535 **Outbound**

3,599,145

careminivanesuveauveowner jeepneyepuj

TYPE 3



613,512 Inbound 569,323 Outbound

1,182,835

light delivery van pickup truck puj (+60pax)

TYPE 4



1,264,388 Inbound 1,275,156 Outbound

2,539,544

stake truck. heavy delivery truck . bus . tractor head